

Multilayer Ceramic Chip Capacitors

CGA1A2X7R1C222M030BA



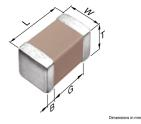






TDK item description CGA1A2X7R1C222MT****

Applications	Automotive Grade
Feature	General General (Up to 50V) AEC-Q200 AEC-Q200
Series	CGA1(0603) [EIA 0201]
Status	Production



	Size	
Length(L)	0.60mm ±0.03mm	
Width(W)	0.30mm ±0.03mm	
Thickness(T)	0.30mm ±0.03mm	
Terminal Width(B)	0.10mm Min.	
Terminal Spacing(G)	0.20mm Min.	
Recommended Land Pattern (PA)	0.25mm to 0.35mm	
Recommended Land Pattern (PB)	0.20mm to 0.30mm	
Recommended Land Pattern (PC)	0.25mm to 0.35mm	

Electrical Characteristics		
Capacitance	2.2nF ±20%	
Rated Voltage	16VDC	
Temperature Characteristic	X7R(±15%)	
Dissipation Factor (Max.)	5%	
Insulation Resistance (Min.)	10000ΜΩ	

Other		
Soldering Method	Reflow	
AEC-Q200	Yes	
Packing	Punched (Paper)Taping [180mm Reel]	
Package Quantity	15000pcs	

[!] Images are for reference only and show exemplary products. ! This PDF document was created based on the data listed on the TDK Corporation website.

[!] All specifications are subject to change without notice.

CGA1A2X7R1C222M030BA

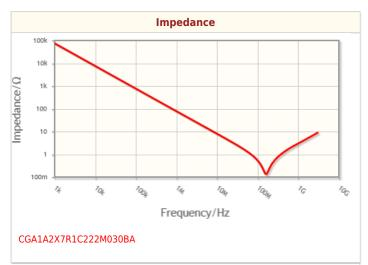


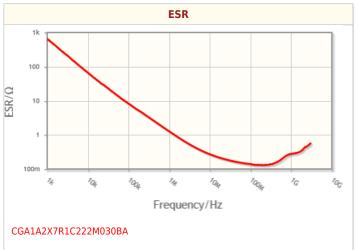


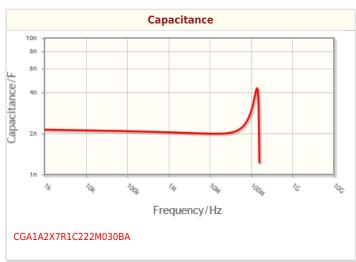


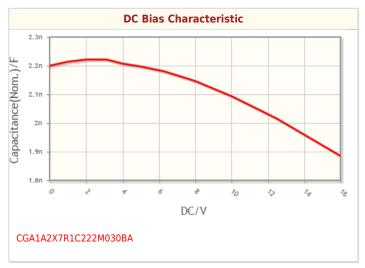


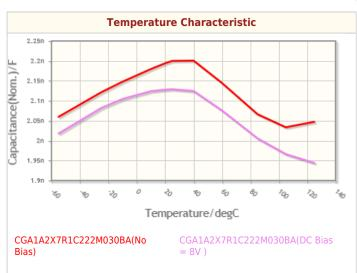
Characteristic Graphs(This is reference data, and does not guarantee the products characteristics.)

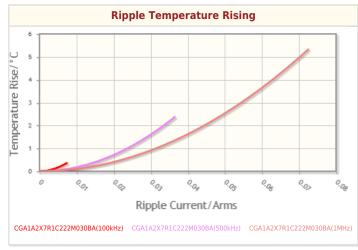












[!] Images are for reference only and show exemplary products.

[!] This PDF document was created based on the data listed on the TDK Corporation website.

[!] All specifications are subject to change without notice.

CGA1A2X7R1C222M030BA

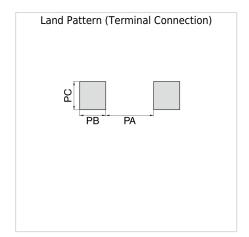








Associated Images



[!] This PDF document was created based on the data listed on the TDK Corporation website.

[!] All specifications are subject to change without notice.